





-

51





Intense colours clothe the relaxed atmosphere of a home where harmony reigns, where interiors and exteriors commune in natural light.











## The positive vibes that come with a new beginning. The freedom to decide and shape your desires. A project which becomes a reality to be experienced each and every day.



Studio Sabbia 60x120 rect







Studio Sabbia 60x120 rect Carpet Sabbia 60x60 rect Mosaic Sabbia 5x5 rect




Studio Sabbia 60x120 rect



The scents and flavours, colours and perceptions of a place that will be forever etched in your memory. A cosy and elegant setting for special

moments.










Sharing an experience, the positive vibes of a unique venue, matter that is attuned to the passage of time.

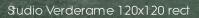






# The elegance of simplicity, clean architectural lines that confidently guide you within a relaxing environment dedicated to hospitality.







n

Æ

0000

Q

500

0

-000

-CÊ Î

ſ

Q Q

1000

ANNA!





Studio Verderame 120x120 rect







### ...GIVE SHAPE TO YOUR IDEAS

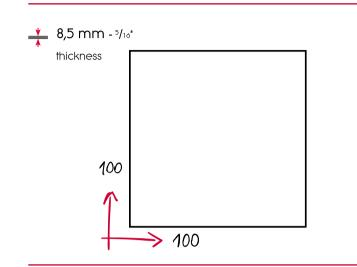
Six colours, six sizes and two surface finishes to cover floors and walls in contemporary spaces and in renovated rooms. Two sizes with grip finish and a thickness of 19 mm dedicated to outdoor design. STUDIO lets your creativity run wild and inspires infinite installation layouts and colour combinations, which may be further enhanced with original decorative proposals that broaden the customisation options of each space.

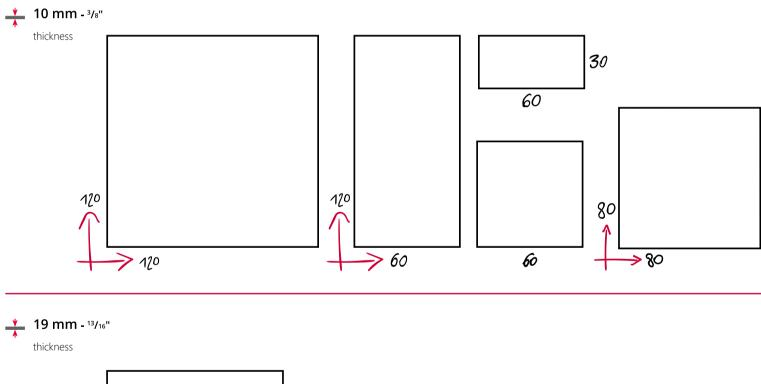


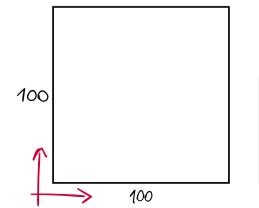
Studio 50 features 8 different patterns for the 120x120 size, 8 for the 100x100, 16 for the 80x80 and 60x120 and many others for the other smaller sizes to create a varied and original ensemble.

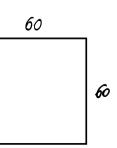
# **6** SIZES

120x120 \_ 100x100 \_ 80x80 \_ 60x120 \_ 60x60 .\_ 30x60

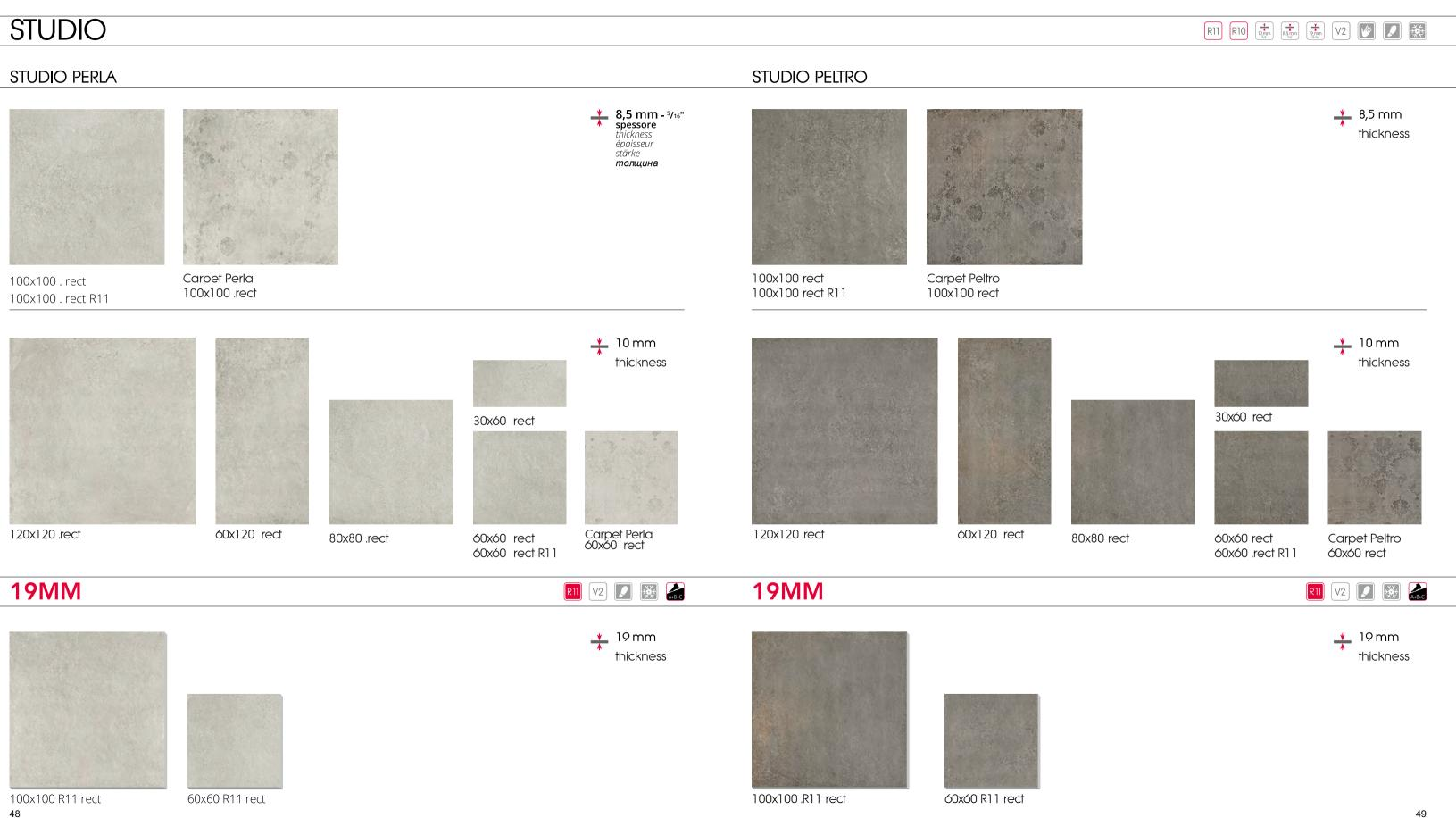








## GLAZED PORCELAIN STONEWARE WITH COLOURED BODY









100x100 R11 rect

60x60 R11 rect



## **STUDIO**

STUDIO TERRACOTTA

## 🐥 8,5 mm thickness 100x100 rect Carpet Sabbia 100x100 rect Carpet Terracotta . 100x100 rect 100x100 rect R11 100x100 rect 100x100 .rect R11 🕂 10 mm thickness 30x60 rect 120x120 rect 60x120 rect 80x80 .rect 60x60 rect Carpet Terracotta 120x120 rect 60x60 rect R11 60x60 rect **19MM** R11 V2 💽 🐺 📈 **19MM** 19 mm thickness



60x60 R11 rect

100x100 R11 rect


STUDIO SABBIA

60x60 R11 rect

60x120 rect

52

100x100 R11 rect





### GLAZED PORCELAIN STONEWARE WITH COLOURED BODY

## **STUDIO**

Mosaic

30x30 Sheet





Mosaic Perla Ind pieces 5x5 rect

Mosaic Peltro Ind pieces 5x5 rect



Mosaic Verderame Ind pieces 5x5 rect



Mosaic Terracotta Ind pieces 5x5 rect

Mosaic Sabbia tessera 5x5 . 2"x2" rett



Mosaic



Decors

Inserto Rococò Green s/4 30x30 rect



Inserto Rococò Red s/4 30x30 rect



Inserto Pop Green s/8 30x30 rect



Skirling Tile Straight Edge Step Tile





Random Perla

Mosaic

Random Peltro

Mosaic Random Corvino

Mosaic Random Verderame

Mosaic

Random Terracotta

Random





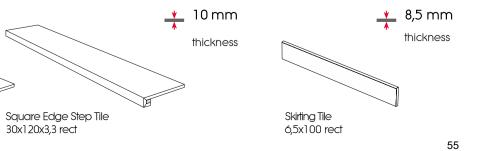
6,5x60 rect

30x120x3,3 rect

54



Inserto Pop Grey s/8 30x30 rect



# 19/WM 100x100 \_ 60x60

# **STUDIO IN&OUT**





Perla 100x100 R11 rect 60x60 R11 rect



Terracotta 100x100 R11 rect 60x60 R11 rect



Peltro 100x100 R11 rect 60x60 R11 rect

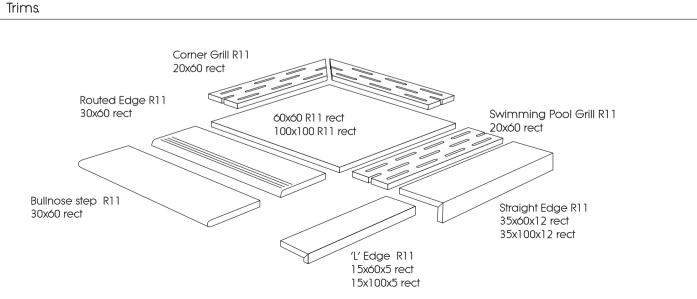


Verderame

100x100 R11 rect

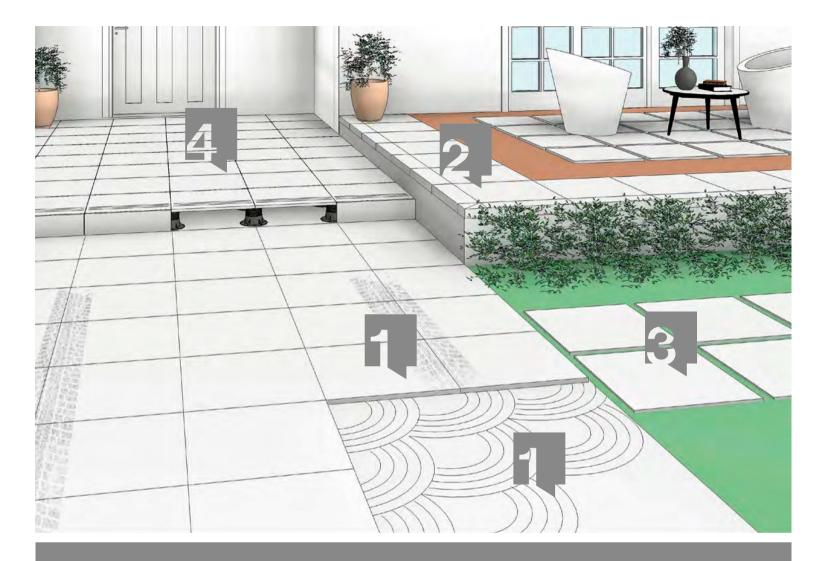
60x60 R11 rect

Sabbia 100x100 R11 rect 60x60 R11 rect



📫 19 mm thickness

R11 V2 🚺 💥 🛵





Complete range



DRY INSTALLATION ONTO GRASS



INSTALLATION USING A RAISED STRUCTURE

INSTALLATION USING A DRAINING RAISED STRUCTURE

	BOX			PALLET		
Packing	PCS	SQM	KGS	BOXES	KGS	SQM
120x120 RECT	1	1,44	32,00	40	57,60	1.296
100x100 RECT/RECT R11	1	1,00	20,65	42	42,00	883
80x80 rect	2	1,28	28,50	40	51,20	1.156
60x120 RECT	2	1,44	32,00		43,20	976
60x60 rect/rect R1 1	3	1,08	24,00	40	43,20	976
30x60 RECT	6	1,08	24,00		43,20	976

### TECHNICAL NOTES

All sizes are nominal. Rovic Tiles reserves the right to modify the information and the characteristics illustrated in this catalogue (which are in any case not legally binding) at any moment. The colours and appearance features of the products are as close as possible to reality, within the limitation of the printing process.

### LAYING SUGGESTIONS

Lay some pieces of product (at least 3 sqm) to check the overall effect. Lay the material taking it from several boxes and carefully check its size accuracy, shade and material sorting. • Suggested laying using same color. For rectified tile minimum 2mm - 1/16" grout joint is recommended both for same size and modular pattern installations. • However, the designers has to establish the correct way of application of the tiles depending on the structure and the foreseen utilization of the floor.



When laying, you are recommended not to stagger the strips by more than 25% of the length.

	Physical chemical properties					
$\diamondsuit$	Dimensions					
	Length and width					
	Thickness					
	Straightness of sides					
	Rectangularity					
	Surface flatness					
	Frost resistance					
<u></u>	Scratch hardness (MOHS scale)					
ᆂ	Resistance to surface abrasion of glazed tiles					
¥ [====	Resistance to household chemicals					
	Resistance to low concentrations of acids and bases					
\$F	Resistance to stains of glazed tiles					
	Bending strength	Modulus of rupture Breaking of rupture				
<u>~</u> *	Anti-slip properties					

### EN 14411:2012

Dry pressed ceramic tile, with water absorption  $E_b \le 0.5\%$ , for internal and external floorings.



### GLAZED PORCELAIN STONE WITH COLOURED BODY

Standard of test	Mean value			
	STUDIO			
	± 0,5% ± 2 mm			
	± 0,5% ± 2 mm ± 0,5% ± 2 mm ± 5% ± 0,5 mm ± 0,3% ± 1,5 mm			
ISO 10545 - 2				
	± 0,3% ± 1,5 mm			
ISO 10545-2	± 0,3% ± 1,5 mm			
ASTM C 485	Warpage diagonal/edge ± 0,4%			
ISO 10545 - 3	E ≤ 0,1 % Bia GL			
ISO 10545 - 12	Resistant			
	MOHS>6			
ISO 10545 - 7	Studio Corvino Class 3	Studio Terracotta, Studio Petito, Studio Verderame, Studio Perla, Studio Sabbia Class 4		
ISO 10545 - 13	Class A - LA - HA			
ISO 10545 - 14	Class 5			
	R≥ 35 N/mm²			
	S≥ 1300 N			
DIN 51130	R10	R11		
B.C.R.A. REP. CEC. 6/81	0,40 ≤ <b>/ </b> ≤ 0,74	0,40 ≤		
DIN 51097 DCOF Acu Test	Class B	Class C		
DCOF Acti test	M≥0,42			



Head Office E6 Chaucer Business Park Watery Lane KEMSING TN15 6YP 01732 763167 info@rovic.co.uk

The Vault 8-11 Sjohns Lane CLERKENWELL London EC1M 4BF Clerkenwell@rovic.co.u

367 Blandford Road BECKENHAM BR3 4NW 020 8658 7272 Deckenham@rovic.co.uk

51 High Street WEST MALLING ME19 6QH 01732 848250 westmalling@rovic.co.uk

www.rovic.co.uk

**f** Ø